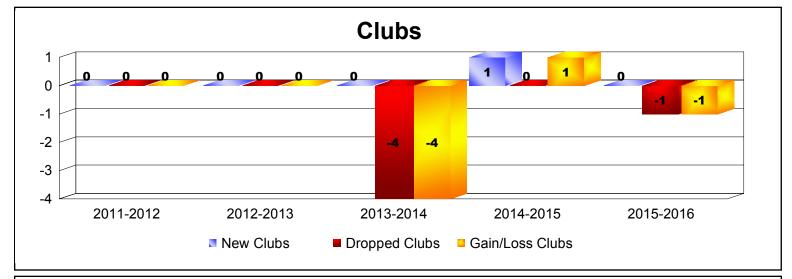
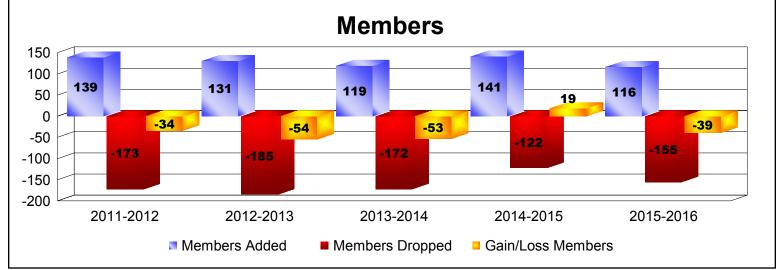
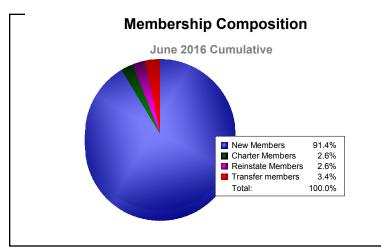
District U 2

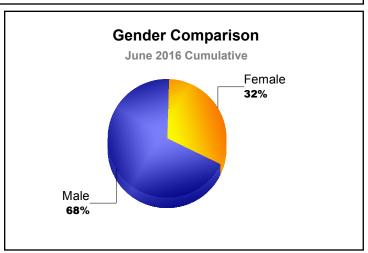
As of June 2016 Cumulative

Year	New Clubs	Dropped Clubs	Gain/ Loss Clubs	New Members	Charter Members	Reinstate Members	Transfer Members	Total Member Added	Total Members Dropped	Gain/ Loss Members
2011-2012	0	0	0	120	0	12	7	139	-173	-34
2012-2013	0	0	0	107	2	5	17	131	-185	-54
2013-2014	0	-4	-4	104	1	4	10	119	-172	-53
2014-2015	1	0	1	113	22	2	4	141	-122	19
2015-2016	0	-1	-1	106	3	3	4	116	-155	-39
Average	0	-1	-1	110	6	5	8	129	-161	-32









MBR0065 Page 1 of 1 9/15/2016 10:41:56AM